

## Trade Performance for the Month of July 2018 and the Period of January- July 2018

## July Exports- A New Record High at RM86.12 Billion

Malaysia's total trade in July 2018 rose 9.8% from a year earlier to reach a value of RM163.95 billion. The expansion was supported mainly by higher trade with China, Hong Kong SAR, Taiwan, ASEAN, India and Saudi Arabia.

Malaysia's exports in July 2018 registered a new high of RM86.12 billion,increasing by 9.4% year-on-year (y-o-y). Imports also recorded the highest monthly value, expanding by 10.3% to RM77.83 billion. Trade surplus rebounded by 1.7% to RM8.3 billion after a y-o-y decline of 41.1% in June 2018.

This was the 249th consecutive month of trade surplus since November 1997.On a month-on-month (m-o-m) basis, total trade, exports, imports and trade surplus grew by 8.4%, 9.6%,7.2% and 38.3%, respectively.



For the first 7 months of 2018, total trade expanded by 6.1% to RM1.069 trillion compared to the same period in 2017. Exports accelerated by 7.3% to RM568.72 billion while imports grew at a slower pace of 4.8% to RM499.91 billion. Trade surplus for this period surged by 29.7% to RM68.81 billion compared to the same period last year.

#### **Export Performance of Major Sectors**

Exports of Manufactured Goods Continued to Remain Buoyant Exports of manufactured goods which accounted for 84.6% of Malaysia's total exports, continued the double-digit expansion for 2nd consecutive month, increasing by 12.6% y-o-y to RM72.82 billion in July 2018. The expansion was driven mainly by higher exports of electrical and electronic (E&E) products, chemicals and chemical products as well as manufactures of metal.

Exports of mining goods which constituted 8.5% of Malaysia's total exports, rebounded by 7.1% to RM7.34 billion compared to the decline of 8.8% in June 2018. Higher exports were recorded for crude petroleum which increased by 90.1% or RM1.81 billion, due to higher Average Unit Value (AUV). Exports of agriculture goods which accounted for 6.4% of total exports contracted by 14.5% to RM5.49 billion. This was due to lower exports of palm oil and palm oil-based agriculture products, particularly palm oil, which decreased by 23.1% or RM904.6 million. This was on account of lower export volume and AUV for palm oil.

#### Major exports in July 2018:

- E&E products valued at RM34.5 billion, constituting 40.1% of total exports, increased by 23.6% from July 2017;
- Petroleum products, RM6.17 billion, 7.2% of total exports, decreased by 13%;
- Chemicals and chemical products, RM4.79 billion, 5.6% of total exports, increased by 19.3%;
- Crude petroleum, RM3.82 billion, 4.4% of total exports, increased by 90.1%; and
- Manufactures of metal, RM3.75 billion, 4.4% of total exports, increased by 23.3%.

Compared to June 2018, exports of manufactured, mining and agriculture goods were higher by 8.5%, 21.6% and 13%, respectively.

In the first 7 months of 2018, exports of manufactured goods which constituted 83.6% of total exports expanded by 10% to RM475.68 billion compared to the corresponding period of 2017, mainly led by higher exports of E&E products, manufactures of metal, chemicals and chemical products, optical and scientific equipment as well as transport equipment. Exports of mining goods increased by 3.1% to RM48.4 billion (8.5% share), supported mainly by higher exports of crude petroleum. Meanwhile, exports of agriculture goods contracted by 12.8% to RM39.62 billion (7% share), owing to lower exports of palm oil and palm oil-based agriculture products.

## Trade Performance for the Month of July 2018 and the Period of January- July 2018 (cont...)

#### Performance of Major Markets

ASEAN Absorbed 26.9% of Malaysia's Trade Trade with ASEAN constituted 26.9% of Malaysia's total trade, rising by 3.7% y-o-y to RM44.17 billion. Exports amounted to RM24.62 billion, an increase of 1.2%, due to higher exports of E&E products, chemicals and chemical products, transport equipment as well as manufactures of metal. Imports from ASEAN rose by 7.1% to RM19.55 billion.

Breakdown of exports to ASEAN countries in July 2018:

- Singapore RM 11.88 billion, decreased by 2.0%
- Thailand RM 4.95 billion, **increased** 6.0%
- Viet Nam RM 2.97 billion, increased 12.8%
- Indonesia RM 2.87 billion, increased 4.2%
- Philippines RM 1.46 billion, **increased** 4.3%
- Brunei RM 209.1 million, increased 3.6%
- Myanmar RM 181.2 million, decreased 58.8%
- Cambodia RM 100.7 million, decreased 4.6%
- Lao PDR RM 2.6 million, **decreased** 40.4%

Among the major markets within ASEAN, exports to Viet Nam expanded by RM337.1 million on account of higher exports of E&E products and manufactures of metal, Thailand (†RM279.8 million, E&E products) and Indonesia (†RM115.5 million, crude petroleum). Exports to Singapore however contracted by RM236.5 million as a result of lower exports of petroleum products as well as machinery, equipment and parts. On a m-o-m basis, trade, exports and imports were greater by 10.8%, 12.8% and 8.5%, respectively.

For the first 7 months of 2018, trade with ASEAN expanded by 4% to RM288.25 billion compared to the same period of 2017. Exports to this region rose by 3.4% to RM161.77 billion contributed mainly by higher exports of E&E products, crude petroleum, manufactures of metal and transport equipment. Imports increased by 4.9% to RM126.48 billion.

### Double-Digit Trade Growth with China in July 2018

In July 2018, trade with China which absorbed 17.3% of Malaysia's total trade expanded by 19.4% y-o-y to RM28.31 billion. Exports to China remained strong and recorded the highest monthly export value of RM12.92 billion, a 37.5% growth compared to the year before. This was attributed to higher exports of E&E products, chemicals and chemical products, LNG, petroleum products and crude petroleum. Imports from China were up by 7.5% to RM15.39 billion. Compared to June 2018, trade and exports were higher by 5.5% and 13% respectively, while imports contracted marginally by 0.01%.

Trade with China in the first 7 months of 2018 expanded by 8.9% to RM177.49 billion compared to the same period last year. Exports to China were stronger by 12.1% to RM77.48 billion, attributed to higher exports of E&E products, chemicals and chemical products, manufactures of metal as well as optical and scientific equipment. Imports from China rose by 6.6% to RM100.01 billion.

#### Exports to the EU Continued to Expand

Malaysia's trade with the EU in July 2018 stood at RM15.69 billion or 9.6% of Malaysia's total trade, a marginal decline of 0.4% y-o-y. Exports increased by 2.2% to RM8.33 billion, stemming from higher exports of manufactures of metal, palm oil-based manufactured products, crude petroleum as well as rubber products. Imports were lower by 3.2% to RM7.35 billion.

Among the top 10 EU markets which accounted for 90.3% of Malaysia's total exports to the EU, 7 countries registered positive growth namely, Italy ( $\uparrow$  32.8%), France ( $\uparrow$  19.2%), the Czech Republic ( $\uparrow$  70.3%), Spain ( $\uparrow$  23.7%), Slovenia ( $\uparrow$  33.3%), Hungary ( $\uparrow$  26.4%) and Germany ( $\uparrow$  1.7%). On a m-o-m basis, trade, exports and imports increased by 7.9%, 8.8% and 6.9%, respectively.

In January-July 2018, trade with the EU rose by 10% to RM107.92 billion compared to the same period last year. Exports increased by 7.7% to RM58.7 billion, on account of higher exports of manufactures of metal, E&E products, chemicals and chemical products as well as iron and steel products. Imports from the EU were up by 12.9% to RM49.22 billion.

#### **Exports to the USA Rebounded**

Malaysia's trade with the United States of America (USA) in July 2018 recorded a growth of 7% to RM13.48 billion or accounted for 8.2% of Malaysia's total trade. Exports totalled RM7.75 billion, rose by 6.7%, reversing the negative y-o-y growth registered for the previous 2 months. This was underpinned by higher exports of optical and scientific equipment, machinery, equipment and parts, manufactures of metal as well as crude petroleum. Imports expanded by 7.5% to RM5.73 billion. Compared to June 2018, trade, exports and imports were stronger by 11.4%, 10.2% and 13.1%, respectively.

## Trade Performance for the Month of July 2018 and the Period of January- July 2018 (cont...)

In January-July 2018, trade with the USA amounted to RM87.6 billion, contracting by 2.4% compared to the corresponding period in 2017. Exports to the USA were up by 1.7% to RM51.39 billion supported by higher exports of transport equipment, optical and scientific equipment as well as manufactures of metal. Imports from the USA declined by 7.6% to RM36.21 billion.

#### LNG and E&E Products Led Decline in Exports to Japan

Trade with Japan in July 2018 which constituted 6.5% of Malaysia's total trade or RM10.73 billion, contracted by 9.8% y-o-y. Exports to Japan declined by 17.1% y-o-y to RM5.35 billion. The decline was attributed mainly to lower exports of LNG and E&E products. However, higher exports were recorded for petroleum products, machinery, equipment and parts, manufactures of metal as well as wood products. Imports from Japan also decreased, by 1.2% to RM5.37 billion. On a m-o-m basis, trade and exports increased by 0.2% and 2.6%, while imports contracted by 2.2%.

Trade with Japan for the first 7 months of 2018 amounted to RM76.94 billion, lower by 4.7% from the same period last year. Exports to Japan amounted to RM40.4 billion, reduced by 9.2% on account of lower exports of LNG, E&E products as well as optical and scientific equipment. Meanwhile, products registering higher exports were manufactures of metal, chemicals and chemical products, iron and steel products as well as petroleum products. Imports from Japan however grew marginally by 0.8% to RM36.53 billion.

### **Trade with FTA Partners**

In July 2018, trade with Free Trade Agreement (FTA) partners rose by 7.1% to RM102.08 billion and accounted for 62.3% of Malaysia's total trade. Exports to FTA partners amounted to RM53.64 billion, higher by 7.5% and imports expanded by 6.7% to RM48.44 billion.

Higher exports were registered to India, increasing by 16.3% to RM3.57 billion, attributed mainly to higher exports of crude petroleum, the Republic of Korea (ROK) (  $\uparrow$  17.9% to RM2.76 billion, E&E products) and Australia (  $\uparrow$  6.3% to RM2.82 billion, crude petroleum). Compared to June 2018, trade, exports and imports were up by 7.8%, 11.1% and 4.4%, respectively.

Trade with FTA partners for the first 7 months of 2018 rose by 3.7% to RM665.06 billion and accounted for 62.2% of Malaysia's total trade. Exports amounted to RM348.87 billion, an increase of 3.9% while imports totalled RM316.18 billion, expanding by 3.6%.

#### **Other Markets Registering Higher Exports**

In July 2018, other markets with significant growth in exports were Hong Kong SAR and Taiwan. Exports to Hong Kong SAR expanded by 80.8% y-o-y to RM6.45 billion, driven mainly by higher exports of E&E products. Exports to Taiwan rose by 34.7% to RM2.48 billion, buoyed mainly by higher exports of E&E products and petroleum products.

#### **Domestic Export Performance**

In July 2018, domestic exports which accounted for 78.3% of Malaysia's total exports rebounded by 1.1% y-o-y to RM67.47 billion after registering a y-o-y decline the previous month. Compared to June 2018, domestic exports were higher by 7.3%. During the first 7 months of 2018, domestic export contracted marginally by 0.2% to RM449.93 billion.

#### **Re-export Performance**

In July 2018, re-exports were valued at RM18.65 billion, an expansion of 55.1% y-o-y. This marked the 7th consecutive month re-exports recorded a double-digit expansion since January 2018. On a m-o-m basis, re-exports grew by 18.5%. For January-July 2018, re-exports expanded by 49.3% to RM118.79 billion.

#### **Import Performance**

In July 2018, imports increased by 10.3% y-o-y to RM77.83 billion. The three main categories of imports by end use which accounted for 72.1% of total imports were:

- Intermediate goods, valued at RM39.86 billion or 51.2% of total imports, decreased by 0.1%, as a result of lower imports of parts and accessories of capital goods (except transport equipment), particularly electrical machinery, equipment and parts;
- Capital goods, valued at RM9.61 billion or 12.4% of total imports, expanded by 4.7%, led by higher imports of industrial transport equipment, particularly aircraft and parts; and
- Consumption goods, valued at RM6.66 billion or 8.6% of total imports, rose by 11.1%, driven by higher imports of semi-durables, particularly articles of apparel and clothing.

During January-July 2018, imports amounted to RM499.91 billion, grew by 4.8% from the corresponding period of 2017. Intermediate goods totalled RM260.51 billion, dropped by 6.5%, capital goods (RM63.76 billion,  $\downarrow$  1%) and consumption goods (RM40.9 billion,  $\uparrow$  1.4%).

Ministry of International Trade and Industry, 5 September 2018

# YB Deputy Minister in the 20<sup>th</sup> China International Fair for Investment and Trade (CIFIT), Xiamen and the 15<sup>th</sup> China-ASEAN Expo (CAEXPO), Nanning, People's Republic of China (PRC), 7–13 September 2018

Y.B. Dr. Trade a 20th CI 7-13 Se

Y.B. Dr. Ong Kian Ming, Deputy Minister of International Trade and Industry will lead the Malaysian delegation to the 20th CIFIT, Xiamen and the 15th CAEXPO, Nanning from 7-13 September 2018.

In Xiamen, Dr. Ong is scheduled to attend the Opening Ceremony of the 20th China International Fair for Investment and Trade (CIFIT) and visit the Haisi Pavilion which comprises booths from ASEAN countries. Besides attending the fair, the Deputy Minister will also attend the networking dinner hosted by the Governor of Fujian Province.

In addition to CIFIT, Dr. Ong will deliver a speech during the International Symposium of China's Overseas Economic Cooperation Areas and a visit to Xiamen University campus. During the visit to Xiamen University, Dr Ong will also meet with the Malaysian students and have engagement with them.

In Nanning, Dr. Ong is scheduled to attend the Opening Ceremony of the 15th CAEXPO and China-ASEAN Business and Investment Summit (CABIS), officiate Malaysia's Pavilion and the "Sarawak - City of Charm" by Tourism Malaysia, as well as attend a networking session with Malaysian exhibitors. Dr. Ong will also deliver remarks at the 3rd ASEAN-China Information Harbor Forum and a visit to the China-Malaysia Qinzhou Industrial Park.

Malaysia's participation at the CAEXPO 2018 is significant as 2018 marks the 15<sup>th</sup> Anniversary of ASEAN-China Strategic Partnership. The theme of the 15th CAEXPO is "Jointly Build the 21<sup>st</sup> Century Maritime Silk Road and Forging a China-ASEAN Community of Innovation". The CAEXPO provides the platform for companies from Malaysia and ASEAN to showcase their products and services. Malaysia's participation in the CAEXPO is aimed to enhance exports by Malaysian companies which target buyers and businesses from China and ASEAN.

Malaysia External Trade Development Corporation (MATRADE) is spearheading the participation of 174 Malaysian companies offering various Malaysian products and services at the 15<sup>th</sup> CAEXPO. The sectors to be promoted include Food and Beverages, Health and Wellness, Lifestyle and Services. Apart from the private sector, 12 Government Agencies and business chambers will also take part in Malaysia's pavilion.

In 2017, Malaysia's total trade with China increased by 20.6% to RM290.65 billion. Total exports increased by 28.0% to RM126.15 billion while total imports expanded by 15.5% to RM164.50 billion. China remained as Malaysia's largest trading partner for 9 consecutive years since 2009.

China was Malaysia's second largest source of foreign direct investment (FDI) in 2017 as well being the largest investor in terms of approved manufacturing projects, with investments valued at RM3.85 billion. As at June 2018, FDI stock from China reached RM16.45 billion.

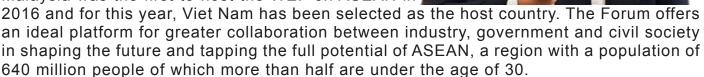
For the past 14 years since its establishment, CAEXPO has been a key platform to promote and facilitate the access of Malaysian Small and Medium Enterprises' (SMEs) into China and ASEAN market. It is important for Malaysia to continue the efforts to promote exports to China. MITI is confident that the participation of Malaysia in both CIFIT and CAEXPO will translate into greater economic success for both nations.

Ministry of International Trade & Industry 7 September 2018

## Y.B. Minister's Participation in World Economic Forum on ASEAN 2018, 11 – 13 September 2018, Ha Noi, Viet Nam

Y.B. Darell Leiking, Minister of International Trade and Industry will be participating in the World Economic Forum on (WEF) on ASEAN 2018 which will be held on 11th to 13th September 2018 in Ha Noi, Viet Nam.

The WEF is an independent international organisation for public-private cooperation, established four (4) decades ago with a mission to improve the economic state of the world. Besides its annual meeting in Davos held in January each year, WEF also organises meetings at the regional level for example in Middle East, China, India, Latin America and North Africa. Malaysia was the first to host the WEF on ASEAN in



The theme for 2018 is "ASEAN 4.0: Entrepreneurship and the Fourth Industrial Revolution", in which the participants will address strategic issues on three main pillars i.e. Entrepreneurship to Craft New Approaches to Regional and Global Governance; Entrepreneurship to Drive Economic and Business Dynamism; and Entrepreneurship to Shape Social Inclusion. Approximately 900 participants including Head of State/Governments, government representatives, global corporate leaders and start-ups are expected to attend this Forum in Viet Nam.

Y.B. Darell Leiking has been invited by WEF to participate in a few sessions covering topics such as "Trade in Trouble: Navigating Geo-Economic Tensions", "Embracing Disruption: ASEAN's Digital Future" and "Accelerating Trade and Investment in Asia Pacific". Other sideline meetings include bilateral and one-to-one meetings with Trade Ministers, Malaysian based companies in Viet Nam and global companies attending the Forum such as Google, Nissan, Shire, IBM and Agility.

There is also a sizeable presence of Malaysian private sector companies in the Forum. Among the companies invited to attend WEF are CIMB Group, Air Asia, Petronas, Axiata, Astro, UEM Edgenta and Catcha Group.

Participation in the Forum provides an opportunity for Malaysia to assure the global business community, especially from ASEAN countries and our dialogue partners, of Malaysia's commitment in making her the preferred destination for trade and investment. The networking sessions with regionalbusinesses and foreign investors provide opportunities for Malaysia to attract quality investments with high value added, capital-intensive and high-technology production into the country. As the Ministry leading the Industry 4.0 in Malaysia, Y.B. Darell Leiking will also be able to use this platform to share Malaysia's experiences in transforming the direction of production and manufacturing industries towards digitalization as well as learn best practices from other countries.

Ministry of International Trade and Industry 11 September 2018

## Trade Performance, January - July 2018

January- July 2018 exports and imports recorded a value of RM568.7 billion and RM499.9 billion respectively.





### **E&E Products**

37.5% share RM213.5 bil. **12.6%** 



### **Petroleum Products**

7.8%share RM44.4 bil. **3.3%** 



### Chemicals & Chemical **Products**

5.6% share RM31.8 bil. **18.1%** 



## RM568.7 bil.

# Exports

## **Major Imports**



### **E&E Products**



### **Petroleum Products**



9.6% share RM48.0 bil. **A** 10.9%

## Chemicals & Chemical



9.3%share RM46.5 bil. **8.9%** 

**Products** 

6

## **Manufacture of Metals**

4.7% share RM27.0 bil. **29.8%** 



### Palm Oil & Palm Oil Based **Agriculture Products**

4.7% share RM26.8 bil. **V** 14.1%



## Machinery, Equipment & Parts



8.6% share RM42.9 bil. **4.0%** 

## Transport Equipment



5.4% share RM26.9 bil. <del>-</del> 16.8%

Source: Department of Statistics, Malaysia

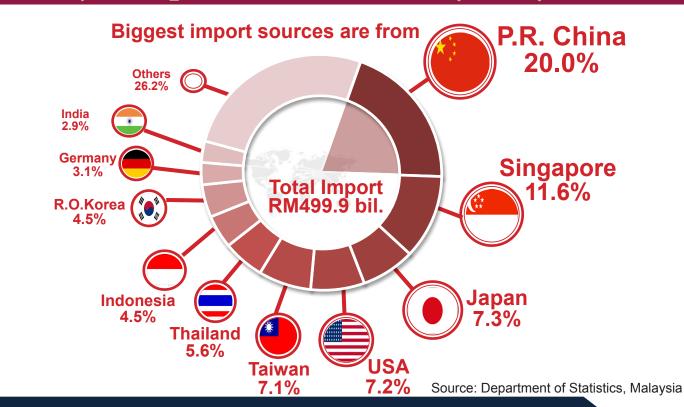
**Imports** 

RM499.9 bil

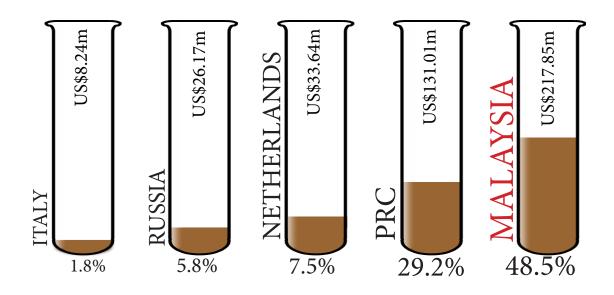
## Major Export Destinations, January - July 2018



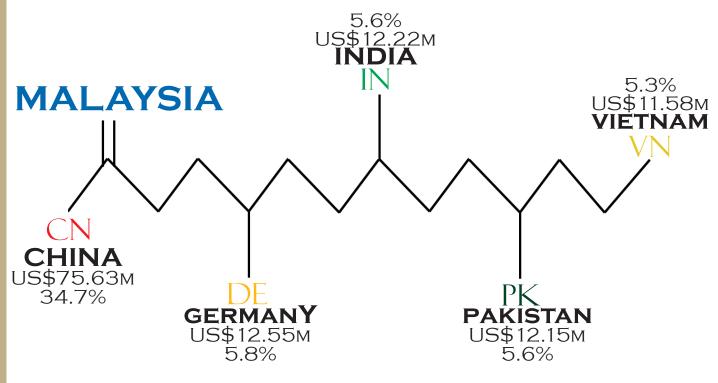
## **Major Import Sources, January - July 2018**



# Malaysia was ranked number one exporter of Methionine\*, in 2017



# Malaysia's Top Five Export Destinations for Methionine\*, in 2017

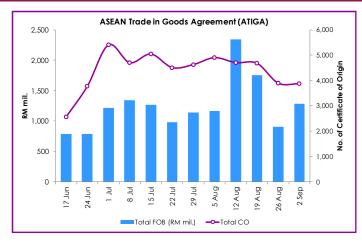


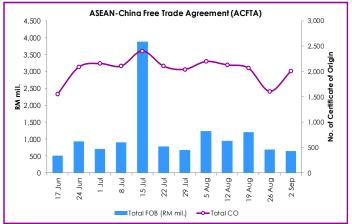
Notes:

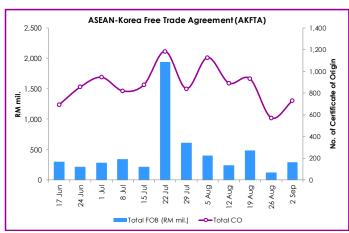
- % Share in Malaysia's export
- \*Refers to HS 293040. Methionine is an amino acid.

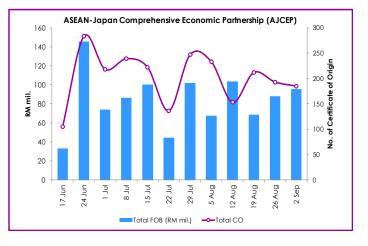
Source: http://www.trademap.org/Index.aspx

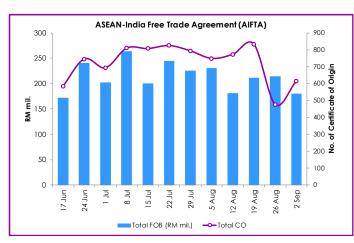
## Number and Value of Preferential Certificates of Origin (PCOs)

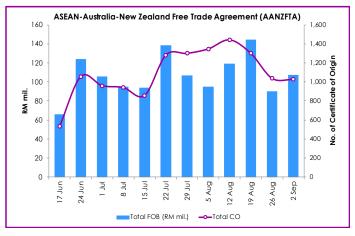


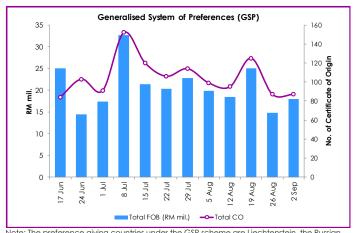








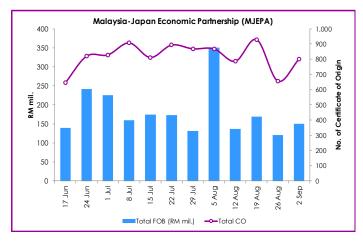


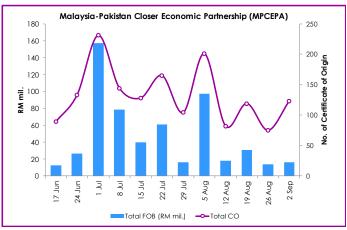


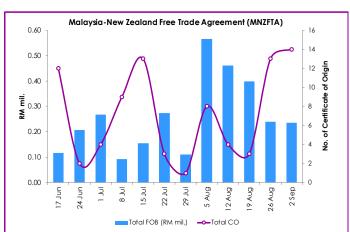
Note: The preference giving countries under the GSP scheme are Liechtenstein, the Russian Federation, Japan, Switzerland, Belarus, Kazakhstan and Norway.

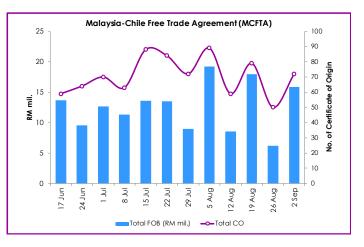
n and Notweet: \*Provisional Data Source: Ministry of International Trade and Industry, Malaysia

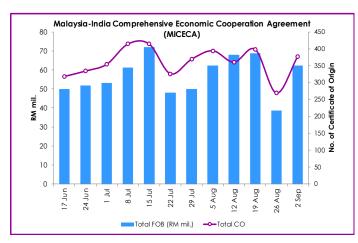
## Number and Value of Preferential Certificates of Origin (PCOs)

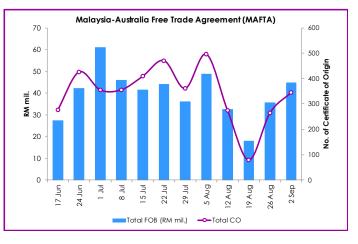


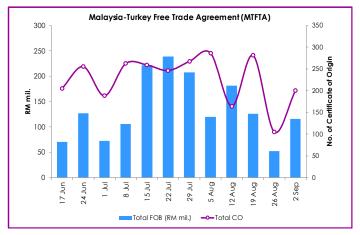








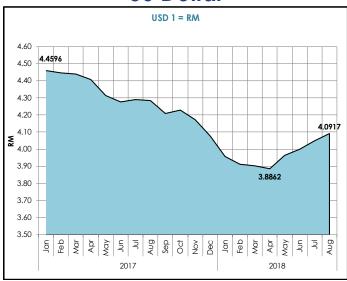




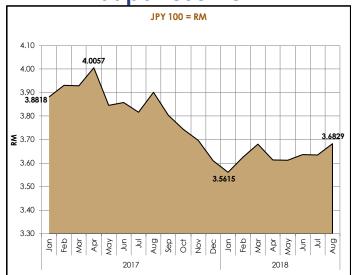
Note: \*Provisional Data

# Malaysian Ringgit Exchange Rate with Selected Countries, January 2017 - August 2018

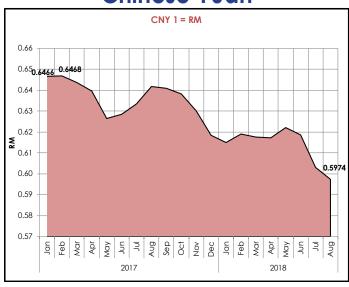




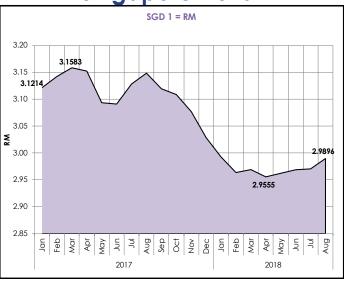
## Japanese Yen



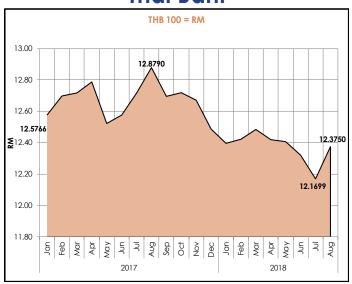
## **Chinese Yuan**



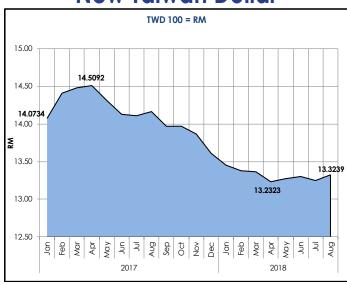
## **Singapore Dollar**



## Thai Baht



## **New Taiwan Dollar**



Source: Bank Negara, Malaysia

## **Commodity Prices**





**▼ 0.8%**\* US\$76.8

7 Sep 2018

Highest 2017/2018

29 June 2018 : US\$79.4 29 Dec 2017 : US\$66.9

9 Feb 2018 : US\$62.8 23 June 2017 : US\$45.5

Lowest 2017/2018

Average Price 2017 i: US\$55.0

## CRUDE PALM OIL



▲ 3.2%\* US\$562.5

7 Sep 2018

Highest 2017/2018

9 Mar 2018 : U\$\$691.5 20 Jan 2017 : U\$\$843.0

10 Aug 2018 : U\$\$570.5 30 June 2017 : U\$\$650.0

Lowest 2017/2018

Average Price 2017 i: US\$719.7

## **RUBBER SMR 20 -per MT-**



**▼2.0**%\* US\$1,322.5

7 Sep 2018

Average Price 2017 i: US\$1,646.6

## COCOA SMC 2 -per MT-



▲1.6%\* US\$1,472.2 7 Sep 2018

Average Price 2017 i: US\$1,439.0

## SUGAR -per lbs-

▲3.9%\* US¢11.0 7 Sep 2018



Average Price 2017 i: US\$15.8

### COAL -per MT-



**▲** 0.8%\* US\$70.6

7 Sep 2018

Average Price 2017 i: US\$57.2

## **SCRAP IRON HMS -per MT-**



**□** %\* US\$380.0 (high)

(low)

7 Sep 2018

Average Price 2017 i: US\$314.5

# Domestic Prices 7 Sep 2018



/ Billets (per MT) RM2,200– RM2,300 Steel Bars (per MT) RM2,400- RM2,550

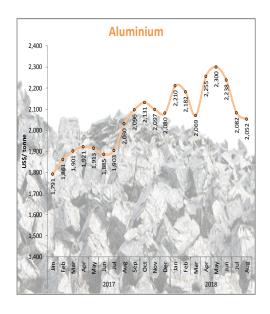
,550

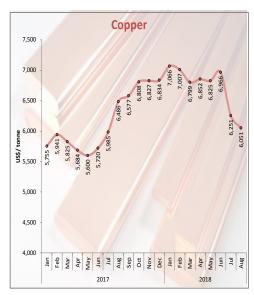
Notes: All figures have been rounded to the nearest decimal point

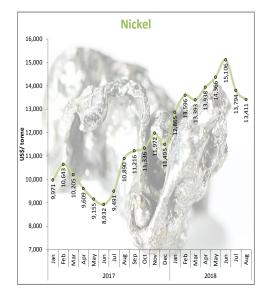
- \* Refer to % change from the previous week's price
- i Average price in the year except otherwise indicated

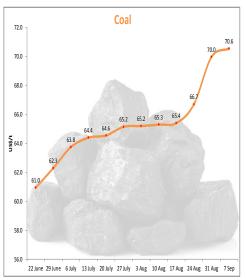
Sources: Ministry of International Trade and Industry Malaysia, Malaysian Palm Oil Board, Malaysian Rubber Board, Malaysian Cocoa Board, Malaysian Iron and Steel Industry Federation, and Bloomberg.

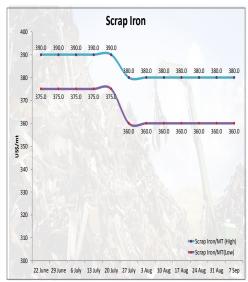
## **Commodity Price Trends**

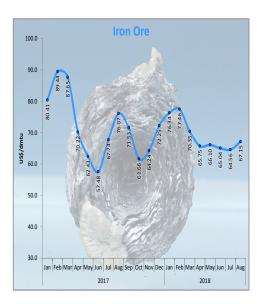


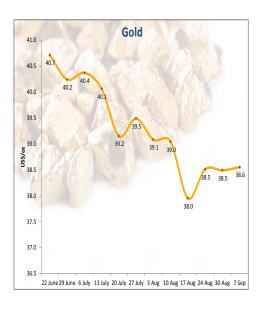


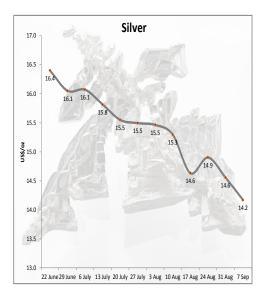


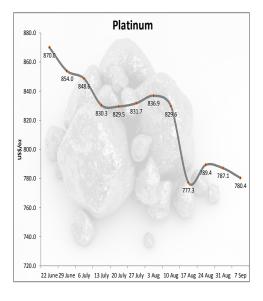






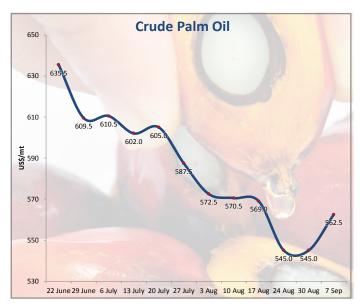


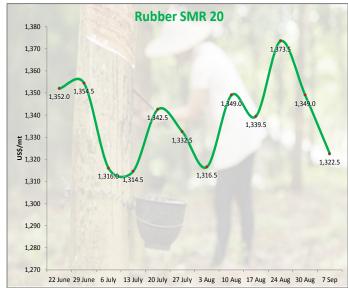


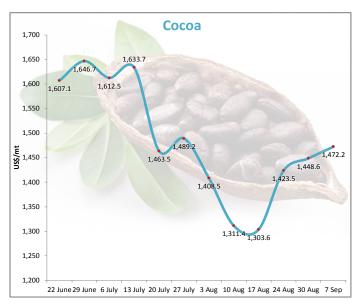


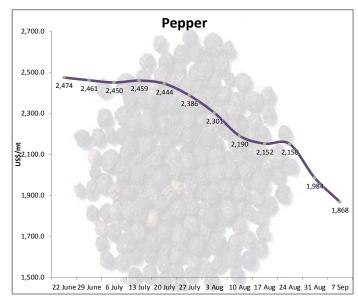
Sources: Ministry of International Trade and Industry Malaysia, , Malaysian Iron and Steel Industry Federation, Bloomberg and Czarnikow Group, World Bank, World Gold Council, The Wall Street Journal.

## **Commodity Price Trends**

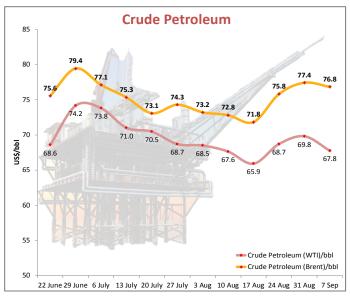












Sources: Ministry of International Trade and Industry Malaysia, Malaysian Palm Oil Board, Malaysian Rubber Board, Malaysian Cocoa Board, Malaysian Pepper Board, Bloomberg and Czarnikow Group, World Bank, World Gold Council, The Wall Street Journal.

# YB MITI Minister Working Visit to Bangkok, Thailand on 6-8 September 2018










## YB Deputy Minister in the 20<sup>th</sup> China International Fair for Investment and Trade (CIFIT), Xiamen, PRC on 8 September 2018










# YB Deputy Minister in the International Symposium of China's Overseas Economic Cooperation Areas, Xiamen, PRC on 9 September 2018











## **SITS Components**

International trade in services is classified broadly into 12 components:

Manufacturing services on physical inputs owned by others

It covers fees charged by the processor to owner of the goods for manufacturing activities done (i.e., processing, assembly, packing or labelling). Recognition of this type of services is parallel with the treatment of exclusion goods for processing (with no change of ownership) from exports and imports goods compilation in balance of payments statistics.

#### Maintenance and Repair Services

Includes maintenance and repair works by residents on goods owned by non-residents (and vice versa). The repairs may be performed at the site of the repairer or elsewhere. Maintenance and repairs on ships, aircraft and other transport equipment are included.

#### Exclude:

- Cleaning of transport equipment (included in transport services);
- Construction repairs and maintenance (included in construction); and
- Maintenance and repairs of computers (included in computer services).

#### **Transport**

Transport covers all modes of transportation namely sea, air, other modes (including land, internal waterway, space, and pipeline) and postal and courier services. It involves the carriage of passengers, freight (movement of goods), other transport services and postal and courier services.

#### **Travel**

The item refers to the goods and services such as accommodation, meals, entertainment, internal transportation and gifts and souvenirs acquired from Malaysia by visitors during their stay in Malaysia and from abroad by Malaysian visitors travelling overseas. Expenditure by ships/carriers crews are also taken into account. The international carriage of visitors is recorded under transport services. Both types of visitors namely tourists and excursionists are included in the compilation.

#### Construction

Construction services cover both new and repair work. Construction is valued on a gross basis inclusive of all goods and services used as input to the work and other cost of production. This relates to site preparation work, construction and completion work for buildings (painting, plumbing, demolition, etc.), construction work for civil engineering, installation of machinery and assembly work and other construction (such as renting services of construction or demolition equipment with operator; exterior cleaning work of building, etc..

### <u>Insurance and Pension Services</u>

Covers the services of providing life insurance, non-life insurance, reinsurance, freight insurance, pensions and auxiliary services to insurance.


#### **Financial Services**

Covers both explicit and implicit charges for financial intermediation and auxiliary services (except those of insurance enterprises and pension funds) conducted between residents and non-residents. The explicit charges included deposit and lending services (e.g. application and commitment fees, fees for one-off guarantees, early or late repayment fees or penalties, and account charges). Also included are commissions and other fees related to letters of credit, bankers' acceptances, lines of credit, financial leasing, foreign exchange transactions, commissions and other fees related to transactions in securities, commissions of commodity futures traders, services related to asset management, financial market operational and regulatory services, security custody services but excluded interest. The implicit charges is measured by FISIM which using reference rate concept to represent services element between actual and reference interest rate on loans and deposits.

Source: http://www.miti.gov.my/index.php/glossary



## ANNOUNCEMENTS



## Tentative Schedule for MITI Pocket Talks 2018

No.	Date	Venue	Topic
1	17-Oct	міті но	Introduction to FTA & Preferential Certificate of Origin (PCO)
2	14-Nov	MITI Sabah	Introduction to FTA & Preferential Certificate of Origin (PCO)
3	5-Dec	міті но	Introduction to FTA & Preferential Certificate of Origin (PCO)
4	12-Dec	MITI Sarawak	Introduction to FTA & Preferential Certificate of Origin (PCO)

Please click here to register

## NOTIFICATION ON NUMBER OF CHARACTERS ALLOWED FOR IMPORTING HS CODE UNDER ATIGA FOR ASEAN SINGLE WINDOW (ASW)

KINDLY BE INFORMED THAT NUMBER OF CHARACTERS ALLOWED IN ePCO SYSTEM FOR IMPORTING HS CODE UNDER ATIGA IS **ONLY UP** TO **10 CHARACTERS**.

EXAMPLE: THE CORRECT DATA ENTRY FOR IMPORTING HS CODE: 1 2 3 4 5 6 7 8 9 9 \$\sqrt{10 DIGITS/10 CHARACTERS}\$

THE CORRECT DATA ENTRY FOR IMPORTING HS CODE: 1 2 3 4 . 5 6 7 8 9 9 \$\times\$ (8 DIGITS/10 CHARACTERS)

THE INCORRECT DATA ENTRY FOR IMPORTING HS CODE: 1 2 3 4 . 5 6 7 8 9 9 \$\times\$ (10 DIGITS/12 CHARACTERS)

THE NEW CHANGES WILL COME INTO EFFECT **ON <u>1 SEPTEMBER 2018</u>** AND INVOLVES <u>ONLY</u> **ATIGA SCHEME** AS TO ACCOMMODATE e-FORM D ATIGA EXCHANGE UNDER ASW PLATFORM IN ACCORDANCE TO *MESSAGE IMPLEMENTATION GUIDE* (MIG) ASW WHICH ONLY ALLOW 10 CHARACTERS FOR THE SAID MATTER.

THUS, SEEK YOUR COOPERATION TO **ENSURE** THE CHANGES ARE **PARALLEL** WITH THE **INFORMATION** STATED IN THE **LETTER OF CREDIT (LC)**.

WE THANK YOU FOR YOUR CONTINUOUS SUPPORT AND COOPERATION.

SENIOR DIRECTOR
TRADE AND INDUSTRY SUPPORT DIVISION
MINISTRY OF INTERNATIONAL TRADE AND INDUSTRY
3 AUGUST 2018

## ANNOUNCEMENTS

## NEW GUIDELINE ON APPLICATION FOR CLASSIC AND VINTAGE VEHICLES IMPORT LICENSE (AP)

Please be informed effective 1 July 2018 (Sunday), a new guideline on application for classic and vintage vehicles Import License (AP) will be enforced. All application received by MITI on 1 July 2018 onward will be subjected to the terms and conditions under this new guideline.

Marc

For more information, kindly click the following links:

http://www.miti.gov.my/miti/resources/Approve%20Permit/AP%20Announcement/Lampiran GP Classic and



For more information, kindly click the following links: <a href="http://www.miti.gov.my/index.php/pages/view/4761Vintage\_English.pdf">http://www.miti.gov.my/index.php/pages/view/4761Vintage\_English.pdf</a>

# Issuance of APEC Business Travel Card is temporarily suspended

Immigration Department of Malaysia has issued a notice that due to unavoidable circumstances, the issuance of APEC Business Travel Card is temporarily suspended and ABTC card will not be printed for approved applicants until further notice.

## Kindly refer:

http://www.imi.gov.my/index.php/en/resources-and-archives/announcement/1784-notice-of-apec-card-production-suspended-time.html



## @ Your Service MITI New Delhi



Name : Mohd Iqbal Mohd Noor

**Designation**: Minister Counselor (Economy)

**MITI New Delhi** 

Contact No : 91-11 2415 9303

Email : iqbal@miti.gov.my

## MITI Weekly Bulletin (MWB) Mobile Apps



Dear Readers,

MITI MWB APPs is now available for IOS, Android and Windows platforms. MWB APPs can be download from **Gallery of Malaysian Government Mobile APPs (GAMMA)** at the link: <a href="http://gamma.malaysia.gov.my/#/appDetails/85">http://gamma.malaysia.gov.my/#/appDetails/85</a>



Kindly click the link below for any comments in this issue. MWB reserves the right to edit and republish letters as reprints. <a href="http://www.miti.gov.my/index.php/forms/form/13">http://www.miti.gov.my/index.php/forms/form/13</a>